



CG SCORE 2020





Bring Technology To Develop THAILAND

N.M.

W.N



Background

- Company Timeline
- Company Structure
- **Business Portfolio**



- 2018 -2020 Recap1Q21 Overview

Forward Looking

- Projects on Hand2021 Highlights & Target

Recent Updates

- Line-up Projects Mega Trends

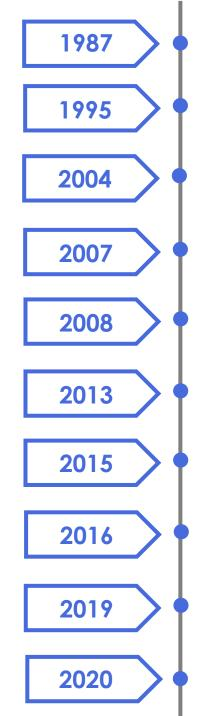




Background Company Timeline Company Structure Business Portfolio

01





Established Interlink Holding Limited



Registered Interlink Communication Company Limited as a company whose majority shareholder is Interlink Holding Limited to run "Distribution Business"

Interlink Communication Company Limited was converted to Public Company Limited being listed on the Market for Alternative Investment (mai) on 20 August 2004 under the stock name "ILINK"

Registered Interlink Telecom Company Limited as a subsidiary company whose 100% of total shares is held by Interlink Communication Public Company Limited to penetrate the new market running "Telecom Business"

Registered Interlink Power and Engineering Company Limited as a subsidiary company to run "Engineering Business"

ILINK expanded 4 more branches to cover 4 main regions (North, North East, East, and South) over Thailand as well as launched the 2-acre Distribution Center and R&D Center

Increased registered capital and transferred ILINK to be listed on the Stock Exchange of Thailand (SET) on 19 August 2015

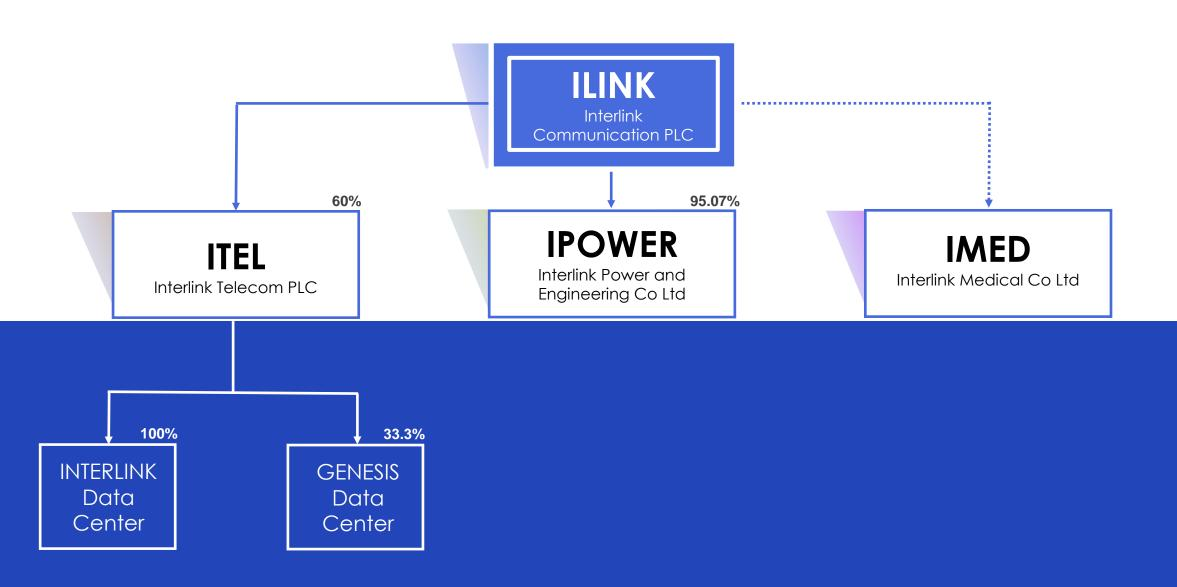
Spun off Interlink Telecom Company Limited to be listed on the Market for Alternative Investment (mai) on 14 September 2016 under the stock name "ITEL"

Established Interlink Medical Company Limited tapping into "Healthcare Technology Business"

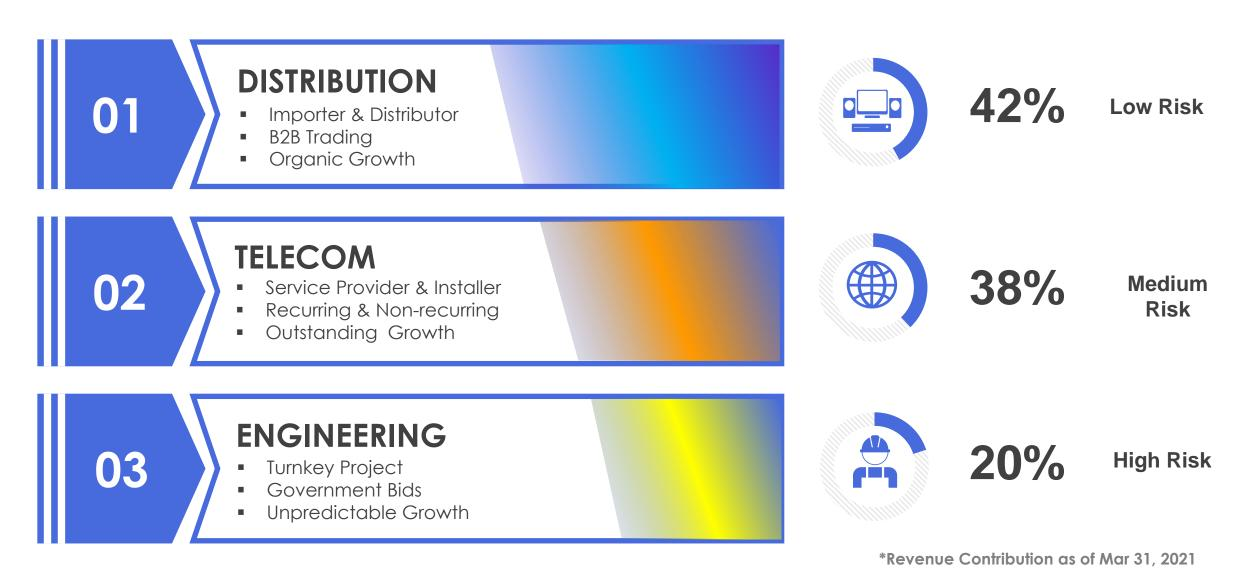
Applied the "5-Year Strategic Plan" to every business in order to sustainably grow



Company Structure

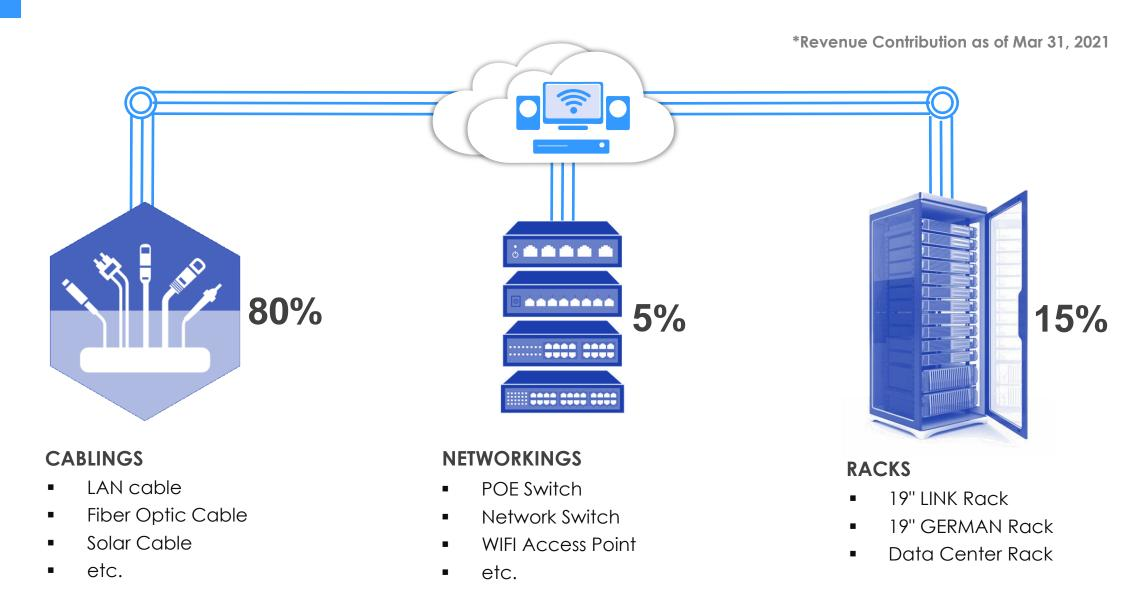


Business Portfolio



01 Distribution Business





01 Distribution Business

ICT Dealer

Installer

59%

Contractor

IT System Integrator

 Mobile & Internet Operator







40%

- Electrical Supply Shop
- Construction Materials Shop
- CCTV Shop
- IT Shop

1 CABLINGS

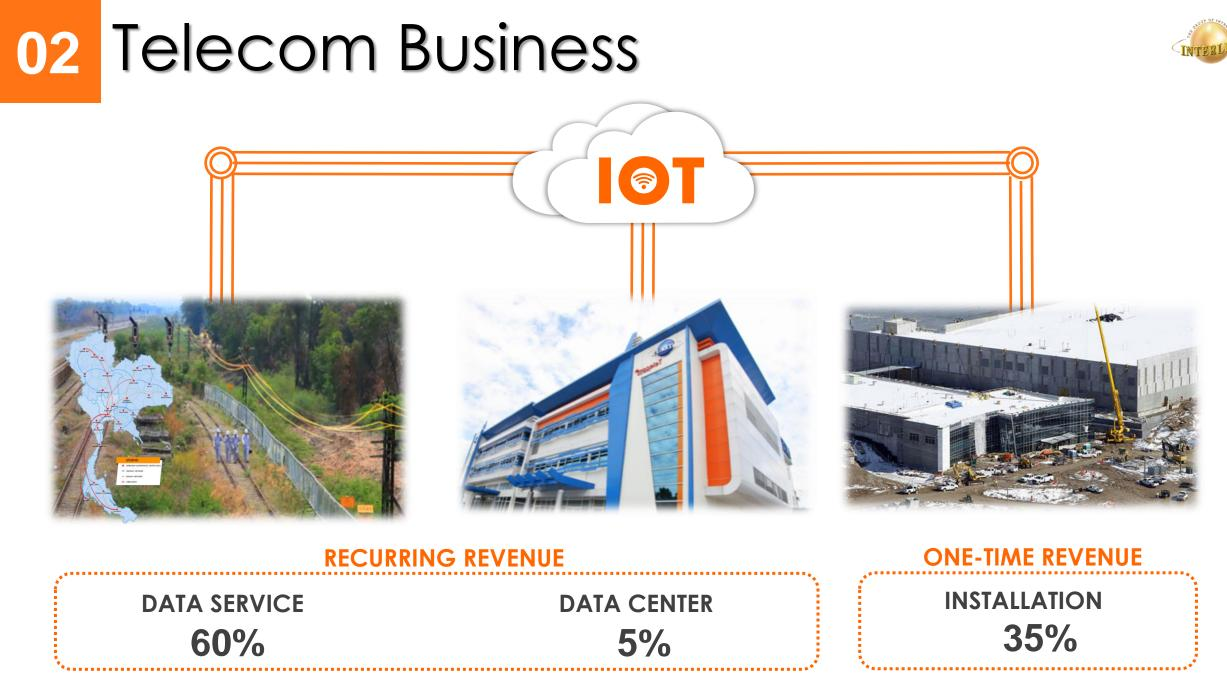
- LINK 50%
- Commscope (10% + 10%)
- Furukawa 10%
- Panduit 5%
- Limaz 5%
- Others 10%

2 NETWORKINGS

- CISCO 50%
- LINKSYS 10%
- Huawei 10%
- TP-LINK 20%
- Zyxel 5%
- Others 5%

- **3** RACKS
 - **GERMAN 40%**
 - LINK 15%
 - Cheval 15%
 - PERFOMA 10%
 - Map 5%
 - PpowerC 5%
 - Others 10%

*Data as of Mar 31, 2021



*Revenue Contribution as of Mar 31, 2021

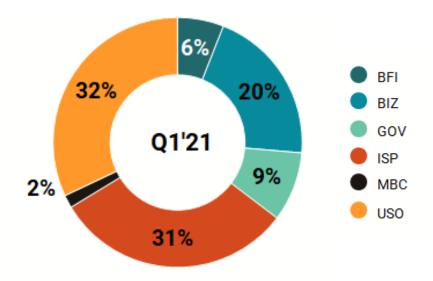
02 Telecom Business



Customers

*** DATA SERVICE**

Strategically focus on ISP, BIZ, GOV, and BFI



DATA CENTER

Banks 85%, Government Sectors 10%, Others 5%

✤ INSTALLATION

Data Service Customers, NBTC, PEA, MEA, Royal Thai Army

Competitors

1 DATA SERVICE

- AIS
- DTAC
- TRUE
- TOT
- Jasmine
- ITEL
- Utel
- Symphony
- ALT



ITEL

- TRUE
- Utel
 AIS
- Planet
 TOT
- Sky
 Others

2 DATA CENTER

- Supernap
- INET
- CAT
- TOT
- Interlink
- Genesis

03 Engineering Business

INTERLINK

SUBMARINE CABLE



TRANSMISSION LINE





POWER SUBSTATION



UNDERGROUND CABLE





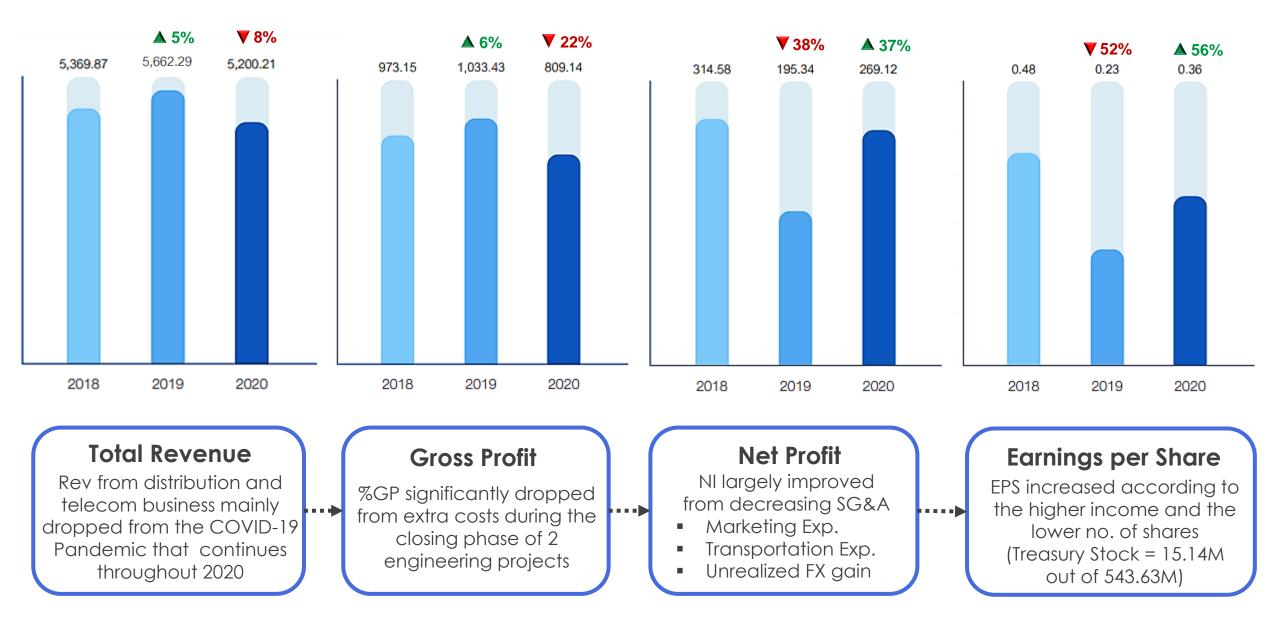
Performance

2018 -2020 Recap1Q21 Overview

02



2018 - 2020 Performance Recap

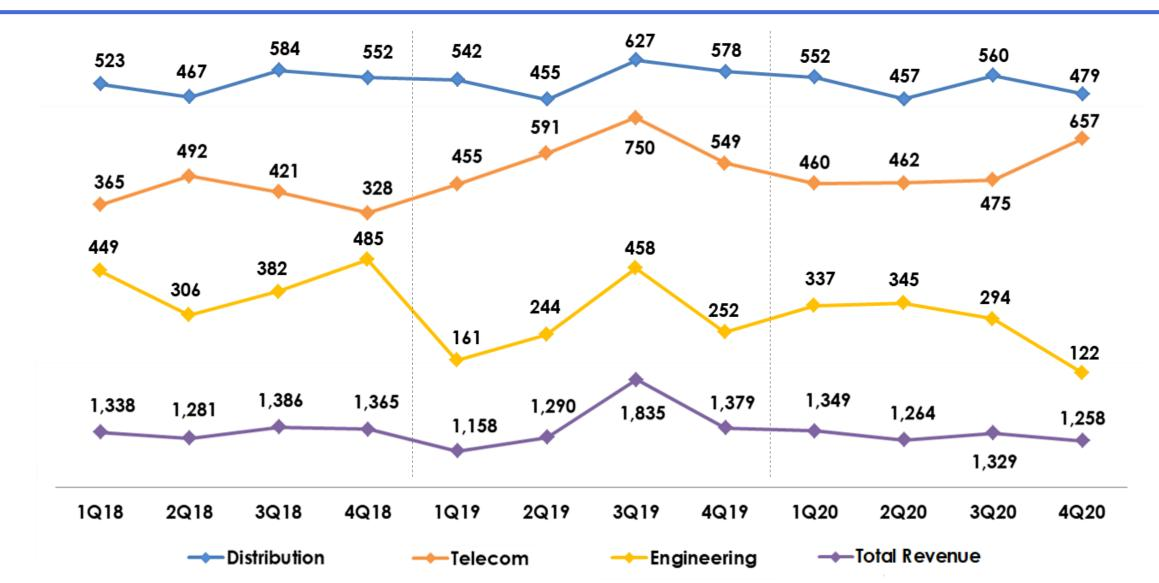






Revenue Breakdown

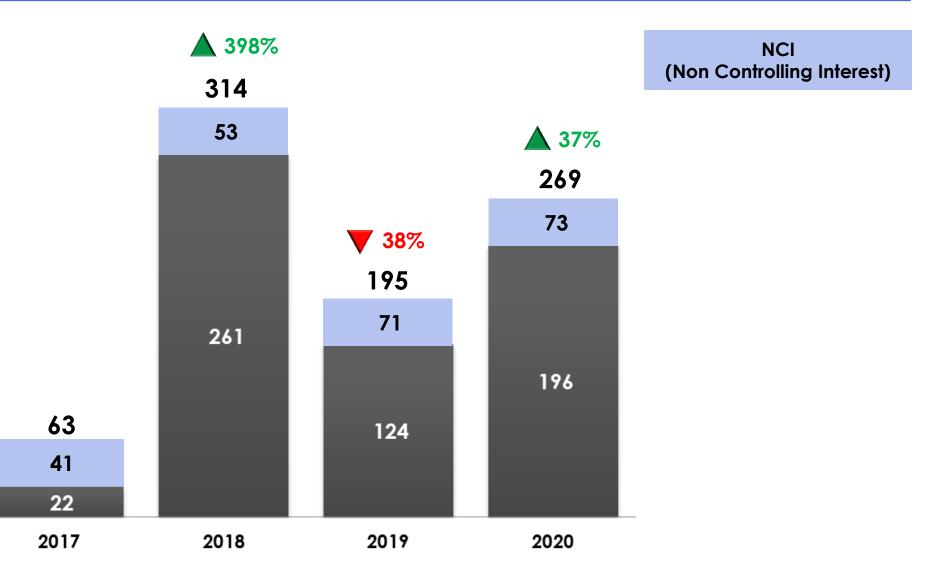
Unit: Million THB





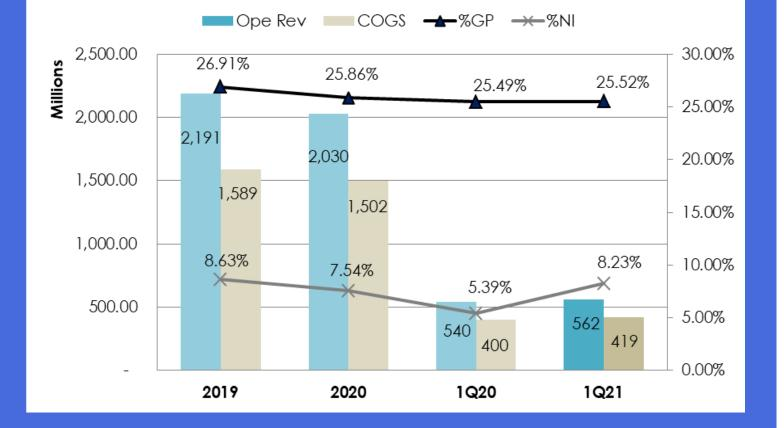
Net Profit Breakdown

Unit: Million THB



1Q21 Performance Overview



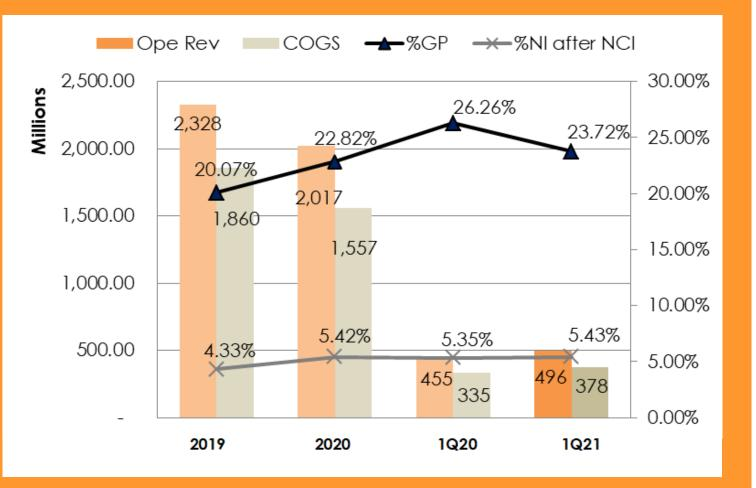


"We increase sales by 4% YOY from cabling products which contribute up to 80% of total distribution revenue in 1Q21. Sales from solar cable grew x10

As we closely monitoring SG&A expense and finance cost, net income largely improves by 55% YOY"

> Distribution Business

1Q21 Performance Overview



"We focus on recurring income by securing contract extension and adding new contracts, so sales from Data Service rise by 12% YOY

Decreases of selling expense by 32% YOY, the bottom line of Telecom business develop 13% YOY"

> Telecom Business



1Q21 Performance Overview



10.00%

5.00%

0.00%

-5.00%

-10.00%

-15.00%

-20.00%

-25.00%

4.85%

1.24%

,400.00 Millions 1,332 ,200.00 2.07% 1,106 1,179 1,000.00 1,108 800.00 -7.47% 6.40% 600.00 400.00 344 -20.40 -17.45% 200.00

Ope Rev

2019

2020

■COGS 🛖%GP → %NI after NCI

-12.68%

264

251

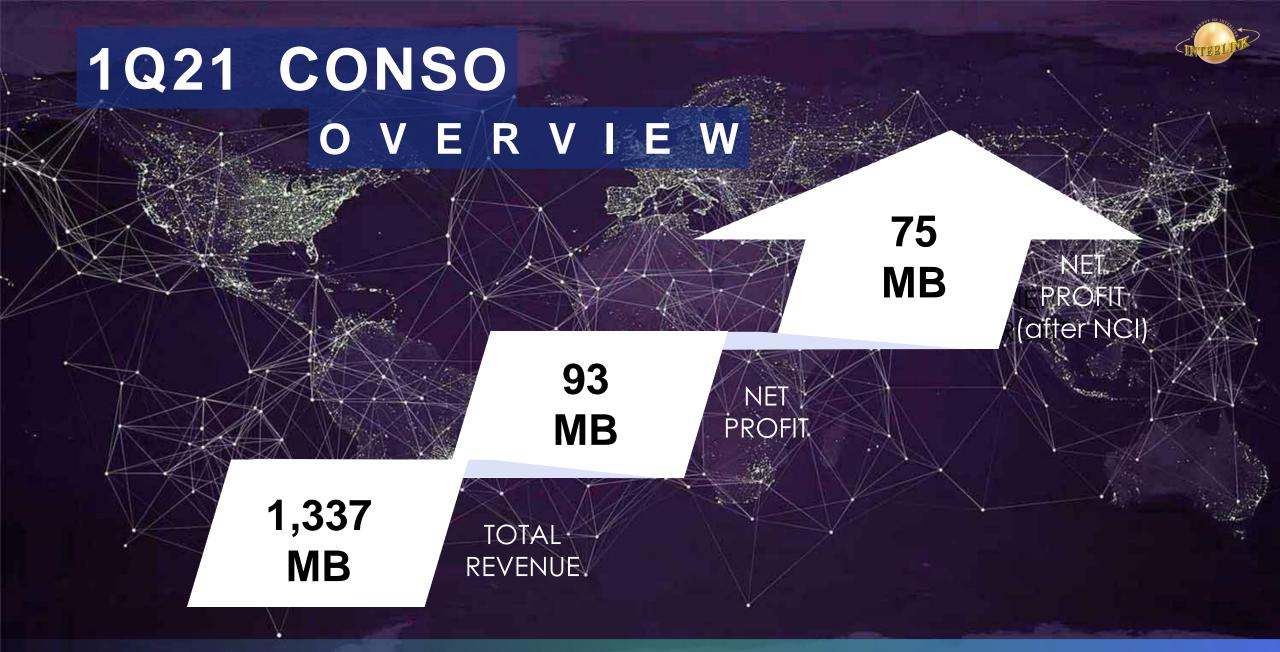
1Q21

386

1Q20

"A number of lesson learns from the project without expertise, we can successfully turnaround both %GP and %NI of engineering business to be positive again after 3 consecutive years of negative income"

> Engineering Business





Forward Looking

Projects on Hand 2021 Highlights & Target





Projects on Hand

✓ Telecom Business

Backlog Recognition	Information as of Q1'21					Q4'20
	2021 (9 m)	2022	2023	2024 onward	Total	Total
Bandwidth, DFI, IPLC	499	233	128	78	938	935
USO1-DSV	112	149	103	-	364	401
USO2-DSV	254	339	339	619	1,551	1,610
DATA SERVICE	865	721	570	697	2,853	2,946
DATA CENTER	49	57	33	54	193	210
INSTALLATION (est. timeline)	510	57	32	-	599	660
TOTAL BACKLOG	1,424	835	635	751	3,645	3,816

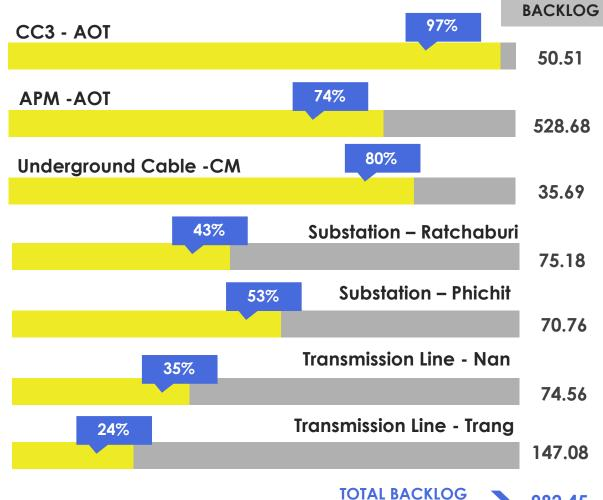
Projects on Hand



982.45

Engineering Business





as of Mar 31, 2021



Projects on Hand

Suvarnabhumi Airport Extension Phase 2






Projects on Hand

Suvarnabhumi Airport Extension Phase 2



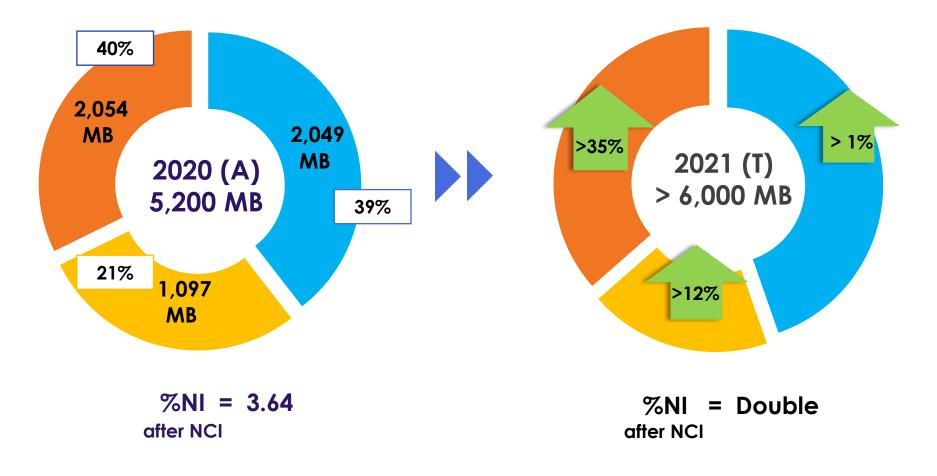


2021 Highlights





2021 Revenue & NI Target



Distribution Engineering Telecom



Recent Updates Line-up Projects Mega Trends



Y2021 Line-up Projects

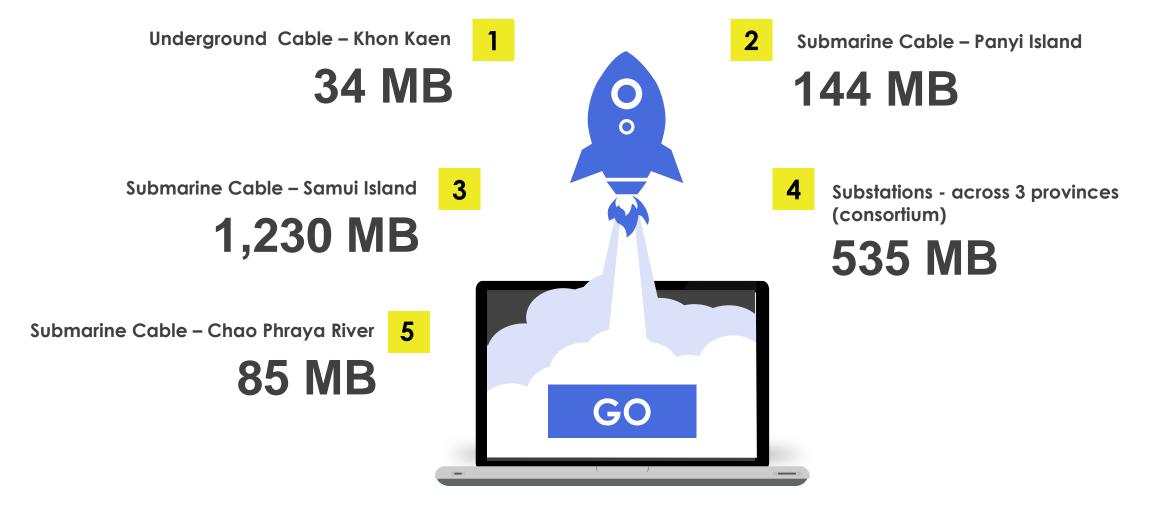
✓ Telecom Business

Upcoming Projects	Recurring	Non-recurring
Drone and Antidrone		\checkmark
CCTV		\checkmark
USO-TOT	\checkmark	\checkmark
Course online	\checkmark	



Y2021 Line-up Projects

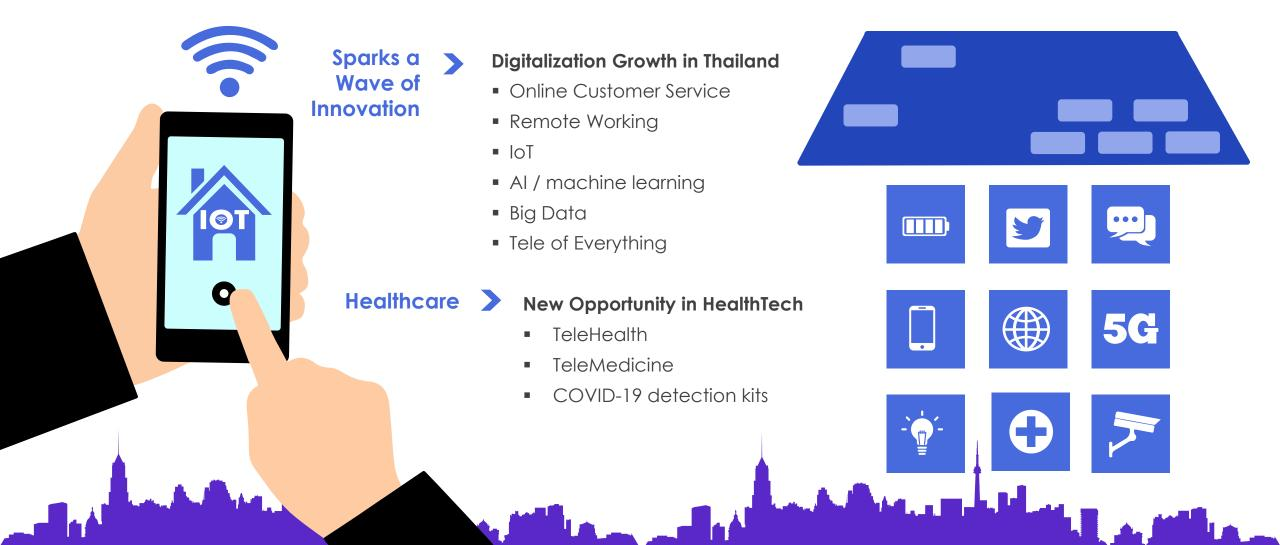
Engineering Business



Mega Trends



"The COVID-19 pandemic has changed the world, and it effects will last"



THANK YOU





